
Huawei AR2200 Series Enterprise Routers Datasheet







AR2200 Series Enterprise Routers

With industry-leading performance, Huawei AR2200 series enterprise routers provide secure and scalable unified voice and data communications for enterprise headquarters or branch offices.

Product Overview

The AR2200 routers are next-generation enterprise-class routers based on the Huawei proprietary Versatile Routing Platform (VRP). These modular-chassis routers integrate routing, switching, 3G service, LTE service, voice, and security functions. Users customize the routers by selecting the interface cards that meet their requirements.

The AR2200 use the embedded hardware encryption technique and support a voice-optimized Digital Signal Processor (DSP). They provide firewall security, call processing, voice mail, and other application programs.

The AR2200 routers support wired and wireless access modes, including E1/T1, xDSL, xPON, CPOS and 3G. Building on Huawei's leading data communication and networking technologies, they provide industryleading system performance and scalability to meet current and future business needs.

Table 1: AR2200 Models



- WAN speed with services(IMIX): 200Mbps
- Fixed port: 3xGE (one combo port), 24xGE
- Slot: 4xSIC
- Dimensions (H x W x D): 44.5mm x 442mm x 420mm

AR2204-27GE-P



- WAN speed with services(IMIX): 200Mbps
 - Fixed port: 3xGE (one combo port), 24xGE (8 GE ports support
 - PoE: compliance with IEEE 802.3af and 802.3at
 - Slot: 4xSIC
 - Dimensions (H x W x D): 44.5mm x 442mm x 420mm

AR2204-51GE-P



- WAN speed with services(IMIX): 200Mbps
- Fixed port: 3xGE (one combo port), 48xGE (8 GE ports support
- PoE: compliance with IEEE 802.3af and 802.3at
- Dimensions (H x W x D): 44.5mm x 442mm x 420mm

AR2204XE



- WAN speed with services(IMIX): 900 Mbps
- Fixed port: 2 x 10GE SFP+, 10 x GE SFP, 8 x GE
- RJ45 WAN (PoE supported)
- 2 x HDD or SSD
- PoE: compliance with IEEE 802.3af and 802.3at
- Slot: 4xSIC
- Dimensions (H x W x D): 44.5mm x 442mm x 420mm

AR2204E



- WAN speed with services(IMIX): 200Mbps
- Fixed port: 3xGE (one combo port)
- Slot: 4xSIC
- Dimensions (H x W x D): 44.5mm x 442mm x 420mm

AR2220E



- WAN speed with services(IMIX): 800 Mbps
- Fixed port: 3xGE (one combo port)
- Slot: 4xSIC + 2xWSIC
- Dimensions (H x W x D): 44.5 mm x 442 mm x 420mm

AR2240C



- WAN speed with services(IMIX): 1Gbps
- Fixed port: 4 xGE + 4xGE SFP + 2 x GE Combo
- Slot: 4xSIC + 2xWSIC + 2xXSIC
- Dimensions (H x W x D): 88.1 mm x 442 mm x 470 mm

AR2240



- WAN speed with services(IMIX):
 - » 1Gbps (with SRU40*)
 - » 2Gbps (with SRU80*)
 - » 1Gbps (with SRU100E*)
 - » 4.5Gbps(with SRU200*)
- Hardware-based Traffic Management(with SRU80* and SRU200*)
- Hardware-based HQoS (with SRU80* and SRU200*)
- Fixed port:
- » SRU40: 3 x GE(2 x Combo)
- » SRU80: 3 x GE(2 x Combo)
- » SRU100E: 4 x GE Combo+ 2 x GE SFP
- » SRU200: 4 x GE Combo+ 2 x 10GE SFP+
- Slot: 4xSIC + 2xWSIC + 2xXSIC
- Dimensions (H x W x D): 88.1 mm x 442 mm x 470 mm

The AR2200 supports optional interface cards, including Ethernet, E1/T1/PRI/VE1, synchronous/asynchronous,

Note: For more information about interface cards, please refer to Ordering Guide.

Features and Benefits

Applications in one box, Reduce TCO

The AR2200 routers reduce equipment and deployment costs due to the integrated routing, switching, 3G, voice, and security functions into a single device. At the same time, The AR2200 realizes enterprises flexible access with rich interfaces adapting to a variety of terminals.

Industry-Leading Voice Quality and User Experience

Enterprise-class voice communication is flexible and efficient, as the AR2200 voice features integrate with data networks.

- Basic voice functions are provided by the built-in PBX, SIP server, and SIP access gateway
- Value-added voice services include multi-party communication, IVR automatic connection, ring-backtone, parallel ringing, sequential ringing, one number link you (ONLY), bill management, and subscriber management.
- Intelligent call routing enables exceptional voice service reliability.
- The AR2200 routers can be connected with the NGN/IMS/PBX/terminal of major vendors.
- The Quality of Experience (QoE) feature monitors voice service quality in real time.
- Jitter buffer, echo cancellation, and packet loss compensation combine to deliver a superior user experience

Secure Service Access Protects Networks and Users

While delivering enterprise-class network services, the AR2200 router provides robust network security. Comprehensive security solutions include user access control, packet detection, and active attack defense.

- Features a built-in firewall and IPS, which acts as the first line of defense.
- Port authentication technologies include 802.1x authentication, MAC address authentication, and portal authentication.
- User and device authentication methods include RADIUS and HWTACACS(Huawei Terminal Access Controller Access Control System).
- Smart Application Control (SAC) identifies 1600+ applications, and the identified applications can be
 applied fine-grained policies. SAC ensures bandwidth for key services, and limits traffic of non-key service
 traffic to ensure stable and high-efficient transmission of key services.
- Flexible bandwidth management based on interfaces, different services, users, user groups and applications.
- VPN technologies include IPSec VPN, GRE VPN, DSVPN, A2A VPN, L2TP VPN

02 AR2200 03 AR2200 The second second

ADSL2+/G.SHDSL, FXS/FXO, ISDN, CPOS, EPON/GPON, 3G, LTE and E&M interface cards. These cards are designated SIC (Smart Interface Card) cards, WSIC (Double-Width SIC) cards, or XSIC (Double-Height WSIC) cards, depending on the number of slots they occupy.

^{*} Main control board model number

Integration of wireless and wired Functions

Table 2: Wireless Access Modes

Access Mode	Description
WLAN	Built-in AC function, establish WLAN campus flexibly
	Provides flexible network access by supporting 3G standards, including CDMA2000 EV-DO, and WCDMA
3G	 Assures compliance with service level agreements (SLAs) with the Huawei Network Quality Analyzer (NQA) that monitors the real-time status of network links Ensures reliable service transmission with Security VPN over 3G links
LTE	 100M LTE enterprise access solutions, high bandwidth experience Supports transition from 3G networks to LTE networks, preserving customers' investments

Table 3: Wired Access Modes

Access Mode	Description
	Allows flexible network access by supporting Gigabit Ethernet and Channelized Packet Over SONET (CPOS) optical interfaces
Fiber	 Meets transmission requirements of bandwidth-intensive services such as voice services, by providing 1 Gbps or 10 Gbps bandwidth Supports EPON/GPON interface cards
Copper cable	 Preserves customers' investments by supporting legacy interfaces, including xDSL, E1/T1, serial ports, and ISDN interfaces, Configurable uplink access rates from 64 kbps to 1 Gbps

Better Experience, Business Continuity

Multi-cores architecture, Industry-Leading performance

The AR2200 routers use a multi-core CPU and non-blocking switching structure to provide industry-leading system performance.

- The multi-core CPU speeds up concurrent data and voice service processing, supporting a large number
 of services.
- · Achieves maximum traffic throughput with non-blocking switching.
- The bus channel bandwidth of a single slot is up to 10 Gbps.
- Delivers high performance and service reliability through independent protocol management, service processing, and data switching.

To meet enterprise requirements for network expansion and rapid service deployment, the AR2200 routers:

• Integrates routing and switching functions to simplify device configuration and maintenance by improving data switching efficiency between interface cards.

Low cost, High reliability

To guarantee the reliability of the equipment layer and network layer, the AR2200 series support hot-swap technology and redundant components design, a series of fault detection and judgment mechanisms, which can shorten the service interruption time.

- Assures service reliability and network stability with hot-swappable interface cards and redundant components, including fan modules.
- Link backup for enterprise services improves reliability.
- MS level Fault detection mechanisms, shorten the service interruption time
- · Local survival, improve the voice reliability of branch network

Intelligent Service Deployment

As the enterprise grows, requirements for service deployment increase. To meet these growing demands, the AR2200 routers provide convenient configuration options:

- Mini-USB port to configure the devices using a GUI.
- · USB drive to configure devices for plug-and-play.
- Auto-config feature to automatically distribute configurations to devices.

Cooperation platform, On Demand applications

Open Service Platform, Enterprise-level APP

The AR2200 routers provide a unified communication solution for enterprise customers. It uses the Open Service Platform (OSP) to interconnect with third-party IT systems. Customers, agents, third-party vendors, and manufacturers can develop unified communication systems by using the AR2200 routers.

- Integrate and customize services quickly.
- Save money and simplify management, as service integration does not require dedicated servers.
- Services synchronized with cloud-side services and local services are processed locally, which improves service quality and efficiency.

Standard MIB provided by VRP, Simplified Network and Device Management

The AR2200 routers make network and device management simple:

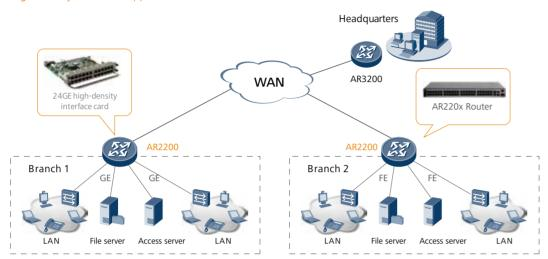
- · Manage devices easily with the eSight network management system.
- Monitor links in real time using the NQA feature.
- Maintain peak network performance by using the NetStream feature to view traffic characteristics and statistics, as well as optimization according to usage.

04 AR2200 05 M

Sample Deployments

High-Density Ethernet Access

High-Density GE Access application



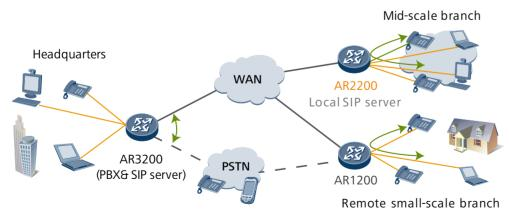
For investment protection, the AR2200 features a highly modular design. In the example above, a high-density GE access interface card is deployed to provide Gigabit speed access at a branch office.

AR2204-27GE, AR2204-27GE-P and AR2204-51GE-P are the routing and switching integrated products of AR2200 series routers. These models integrate high density Gigabit Ethernet ports which can greatly meet the branch high-density Ethernet access requirements. The routing and switching integration device can simultaneously achieve the functionality of the access switches and branch egress router combination. To reduce customer acquisition costs. At the same time can reduce device failure point and network maintenance difficulty.

High-Quality Voice Service

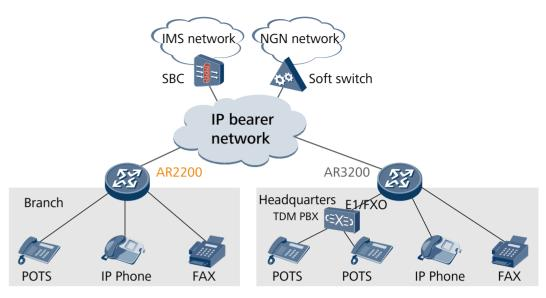
Enterprise customers can use the AR2200 as an IP PBX or SIP voice gateway.

IP PBX Application



To improve communication efficiency, all AR routers include built-in PBX. This feature supports the enterprise main number, Interactive Voice Response (IVR), and bill query functions. An AR1200 router can provide intelligent dialing in a smaller branch office.

SIP Gateway Application

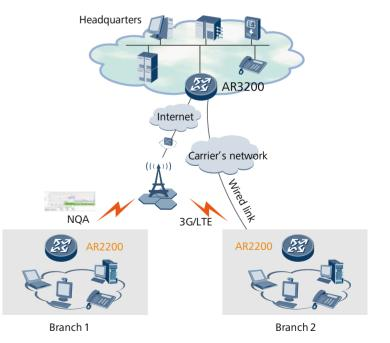


The AR2200 integrates voice, fax, and IP services. For enterprise users, the AR2200 serves as the SIP access gateway for a branch office, transforming phone signals into VoIP signals. The AR2200 uplink interfaces connect to the IP Multimedia Subsystem (IMS) or Next Generation Network (NGN) to allow any media, including phones, handsets, and computers to communicate at any time.

Wireless Access in Branch Offices

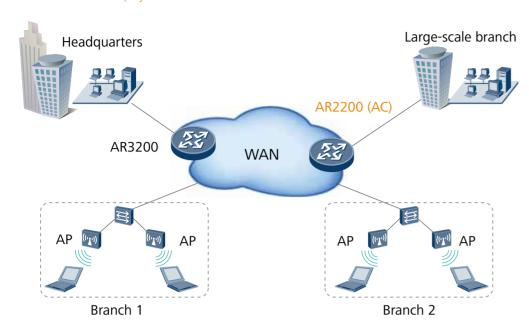
3G/LTE Wireless Access Deployment

The AR2200 complies with 3G and LTE standards including CDMA2000 EV-DO, WCDMA and FDD LTE. This can meet the requirements of wireless communication between enterprise branch offices and headquarters. In addition, the 3G/LTE data link can be used to back up a wired link to protect the xDSL, FE/GE, and ISDN uplinks. The backup link improves network stability and reduces network build-out costs. The Network Quality Analyzer (NQA) monitors 3G link quality, ensuring the network meets Service Level Agreements (SLAs).



06 AR2200 07 AR2200 07

Wi-Fi Wireless Access Deployment



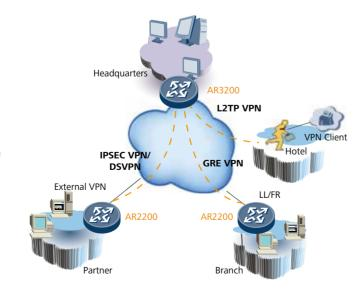
The AR2200 routers integrate AC (Access Controller) functionality, which can manage the wireless AP (Access Point) in wireless LAN. AR2200 supports rich certification and flexible user access control, which can provide security access guarantee for Wi-Fi users. The rich wireless capabilities integrated in one device, this can realize centralized management of wired and wireless networks, to meet the requirements of different scale enterprises networks.

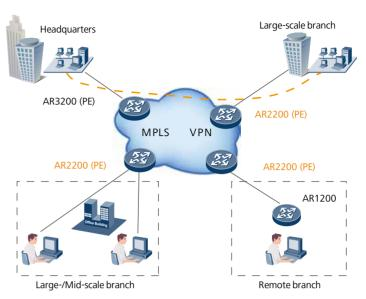
VPNs in Branch Offices and Partner Locations

The AR220 supports many types of VPN tunnels, including GRE VPN, IPSEC VPN, DSVPN, L2TP VPN.

VPN Over the Internet

The AR2200 provides secure access for communication among enterprise branch offices as well as between headquarters and branch offices, and headquarters and business partners. Tunnels between the headquarters and branch offices ensure secure data access and transmission. The AR2200 implements fast tunnel deployment and authentication so branch offices and partners can promptly access and share enterprise resources.





VPN Over an MPLS Network

The AR2200 routers are well-suited to serve as PEs in the branch offices of an enterprise. The MPLS L3 VPN segregates services by type. The AR2200 features flexible deployment, fast distribution, and secure transmission of VPN services, and supports enterprise service operation over networks.

Technical Specifications

Table 4: Technical Specifications

Item	AR2204-27GE	AR2204-27GE-P	AR2204-51GE-P
	Hard	ware	
WAN speed with services***	200Mbps	200Mbps	200Mbps
Firewall performance (large packets)	1.2Gbps	1.2Gbps	1.2Gbps
IPSec performance (packets with different sizes)	170Mbps	170Mbps	170Mbps
Number of recommended users	150		
Fixed WAN ports	3xGE (1xcombo port)	3xGE (1xcombo port)	3xGE (1xcombo port)
Fixed LAN ports	24xGE	24xGE	48xGE
SIC slots	4	4	4
WSIC slots (default/ max**)	0	0	0
XSIC slots (default/ max**)	0	0	0
USB 2.0 ports	1	1	1
Console port	1	1	1
Memory	512MB	512MB	512MB

08 AR2200 09 AR2200 OP

ltem	AR2204-27GE	AR2204-27GE-P	AR2204-51GE-P
Flash(default/max**)	512MB	512MB	512MB
Maximum power	60W	60W	60W
Redundant Power Supply	-	Internal: AC	Internal: AC
AC power	100 V-240 V	100 V-240 V	100 V-240 V
Frequency	50 Hz/60 Hz	50 Hz/60 Hz	50 Hz/60 Hz
Dimensions (height x width x depth)	44.5 mm x 442 mm x 420 mm	44.5 mm x 442 mm x 420 mm	44.5 mm x 442 mm x 420 mm
Weight	4.95 kg (without power module and interface card)	4.95 kg (without power module and interface card)	4.95 kg (without power module and interface card)
Ambient temperature	0°C - 45°C	0°C - 45°C	0°C - 45°C
Relative humidity	5-95% (non- condensing)	5-95% (non- condensing)	5-95% (non- condensing)
	T	ware	
Basic features	DHCP server/client, PPPoE server/client, PPPoA client, PPPoEoA client, NAT, Subinterface management		
3G	3G Interface card(WCDMA)		
LTE	LTE Interface card(FDD LTE: Uplink: 50Mbit/s Downlink: 100Mbit/s)		
WLAN(AC)	AP management(AC discovery/AP access /AP management), CAPWAP, WLAN user management , WLAN radio management(802.11a/b/g/n, WLAN QoS(WMM), WLAN security(WEP/WPA/WPA2/Key management)		
LAN	IEEE 802.1P, IEEE 802.1Q, IEEE 802.3, VLAN management, MAC address management, MSTP		
IPv4 unicast routing	Routing policy, static rout	e, RIP, OSPF, IS-IS, BGP	
IPv6 unicast routing	Routing policy, static rout	e, RIPng, OSPFv3, IS-ISv6, B	GP4+
Multicast	IGMP v1/v2/v3, IGMP-Sno	poping v1/v2/v3, PIM SM, P	IM DM, MSDP, MBGP
MPLS	LDP, MPLS L3 VPN, VLL, PWE3,static LSP, dynamic LSP, MPLS TE, IP FRR, LDP FRR, TE FRR		
VPN	IPSec VPN, GRE VPN, DSVPN, A2A VPN, L2TP VPN		
QoS	DiffServ mode, MPLS QoS, priority mapping, traffic policing with Committed Access Rate (CAR), traffic shaping, congestion avoidance (based on IP precedence/DSCP-based WRED), congestion management (LAN interface: SP, WRR, SP+WRR; WAN interface: PQ/CBWFQ), MQC (traffic classifier, traffic behavior, and traffic policy), Hierarchical QoS, FR QoS, Smart Application Control (SAC), Hard QoS(SRU80 Main Boards support)		

Item	AR2204-27GE	AR2204-27GE-P	AR2204-51GE-P
Security	ACL, firewall, 802.1x authentication, MAC address authentication, Web Authentication, AAA authentication, RADIUS authentication, HWTACACS authentication, broadcast storm suppression, ARP security, ICMP attack defense, URPF, IP Source Guard, DHCP snooping, CPCAR, blacklist, IP source tracing		tication, HWTACACS curity, ICMP attack
Management and maintenance	Upgrade management, device management, web-based GUI, GTL, SNMP (v1/v2c/v3),NTP, CWMP, Auto-Config, deployment using USB disk, CLI, SSH (v1/v2)		

Item	AR2204E	AR2204XE	AR2220E	AR2240C	AR2240
		Hard	ware		
WAN speed with services***	200Mbps	900Mbps	800 Mbps	1Gbps	1Gbps (With SRU40) 2Gbps (With SRU80) 1Gbps(With SRU100E) 4.5Gbps(With SRU200)
Firewall performance (large packets)	1.2Gbps	9.5Gbps	3Gbps	6Gbps	5.5 Gbps (With SRU40) 9.5 Gbps (With SRU80) 10Gbps(With SRU100E) 15Gbps(With SRU200)
IPSec performance (packets with different sizes)	170Mbps	1.7Gbps	500Mbps	1.2Gbps	1Gbps (With SRU40) 1.7Gbps(With SRU80) 1.7Gbps(With SRU100E) 7Gbps(With SRU200)
Number of recommended users	150	1000	300	500	1000

10 AR2200 AR2200 11 AR2200 AR2200 MAR2200 MAR2

Item	AR2204E	AR2204XE	AR2220E	AR2240C	AR2240
Fixed WAN ports	3xGE (1xcombo port)	2 x 10GE SFP+, 10 x GE SFP, 8 x GE RJ45 WAN	3xGE (1xcombo port)	4xGE + 4xGE SFP + 2 x GE Combo	SRU40: 3 x GE(2 x Combo) SRU80: 3 x GE(2 x Combo) SRU100E: 4 x GE Combo+ 2 x GE SFP SRU200: 4 x GE Combo+ 2 x 10GE SFP+
SIC slots	4	4	4	4	4
WSIC slots (default/max**)	0/2	0/2	2/4	2/4	2/4
XSIC slots (default/max**)	0	0	0/2	2/4	2/4
EXSIC slot (shared with XSIC slots)	0	0	0	1	1
DSP slots	0	0	1	0	0/3
USB 2.0 ports	1	1	2	1	1/2
Mini-USB ports	0	0	1	1	1
Console port	1	1	1	1	1
Memory	512MB	4GB	1 GB	2 GB	2 GB / 4 GB
Flash(default/ max**)	512MB	512MB	512MB/ 4 GB	2GB/8GB	2GB/8GB
Hard Disk	-	2 x HDD or SSD	-	-	-
Maximum power	60 W	150 W	150 W	350 W (Single Power Module) 700 W (Dual Power Module)	350 W (Single Power Module) 700 W (Dual Power Module)
Redundant Power Supply	Internal: AC,DC	Internal: AC	External RPS	Internal: AC,DC	Internal: AC,DC
AC power	100 V-240 V	100 V-240 V	100 V-240 V	100 V-240 V	100 V-240 V
Frequency	50 Hz/60 Hz	50 Hz/60 Hz	50 Hz/60 Hz	50 Hz/60 Hz	50 Hz/60 Hz
DC power	-48 V~-60 V	-	-	-48 V~-60 V	-48 V~-60 V
Dimensions (height x width x depth)	44.5 mm x 442 mm x 420 mm	44.5 mm x 442 mm x 420 mm	44.5 mm x 442 mm x 420 mm	88.1 mm x 442 mm x 470 mm	88.1 mm x 442 mm x 470 mm
Weight	5.9 kg (without power module and interface card)	5 kg (without power module and interface card)	4.95 kg (without power module and interface card)	4.95 kg (without power module and interface card)	8.95 kg (without power module and interface card)

Item	AR2204E	AR2204XE	AR2220E	AR2240C	AR2240
Ambient temperature	0°C - 45°C				
Relative humidity	5-95% (non- condensing)				

Software

Basic features	DHCP server/clien management	t, PPPoE server/cli	ent, PPPoA client,	PPPoEoA client, N	AT, Subinterface
Voice	-	-	RTP, SIP, SIP AG, IP PBX/TDM PBX, FXO/FXS, VoIP/conference call, BEST, DISA, SBC	-	RTP, SIP, SIP AG, IP PBX/TDM PBX, FXO/FXS, VoIP/conference call, BEST, DISA, SBC
3G	3G Interface card	(WCDMA)			
LTE	LTE Interface card	l(FDD LTE: Uplink:	50Mbit/s Downl	ink: 100Mbit/s)	
WLAN(AC)	management , W	AP management(AC discovery/AP access /AP management), CAPWAP, WLAN user management , WLAN radio management(802.11a/b/g/n, WLAN QoS(WMM), WLAN security(WEP/WPA/WPA2/Key management)			
LAN	IEEE 802.1P, IEEE 802.1Q, IEEE 802.3, VLAN management, MAC address management, MSTP				
IPv4 unicast routing	Routing policy, static route, RIP, OSPF, IS-IS, BGP				
IPv6 unicast routing	Routing policy, static route, RIPng, OSPFv3, IS-ISv6, BGP4+				
Multicast	IGMP v1/v2/v3, IGMP-Snooping v1/v2/v3, PIM SM, PIM DM, MSDP, MBGP				
MPLS	LDP, MPLS L3 VPN, VLL, PWE3,static LSP, dynamic LSP, MPLS TE, IP FRR, LDP FRR, TE FRR				
VPN	IPSec VPN, GRE VPN, DSVPN, A2A VPN, L2TP VPN				
QoS	DiffServ mode, MPLS QoS, priority mapping, traffic policing with Committed Access Rate (CAR), traffic shaping, congestion avoidance (based on IP precedence/DSCP-based WRED), congestion management (LAN interface: SP, WRR, SP+WRR; WAN interface: PQ/CBWFQ), MQC (traffic classifier, traffic behavior, and traffic policy), Hierarchical QoS, FR QoS, Smart Application Control (SAC), Hard QoS(SRU80 Main Boards support)				
Security	ACL, firewall, 802.1x authentication, MAC address authentication, Web Authentication, AAA authentication, RADIUS authentication, HWTACACS authentication, broadcast storm suppression, ARP security, ICMP attack defense, URPF, IP Source Guard, DHCP snooping, CPCAR, blacklist, IP source tracing				
Management and maintenance	Upgrade management, device management, web-based GUI, GTL, SNMP (v1/v2c/v3), NTP, CWMP, Auto-Config, deployment using USB disk, CLI, SSH (v1/v2)		MP (v1/v2c/v3),		

Note**: The maximum number of slots contains the number of all combined slots.

The flash memory storage can be expanded by Micro SD card.

12 AR2200 AR2200 13 AR2200

^{***}Service performance depending on specific feature configuration.

How to Configure the Modular AR2200 Router

The AR 2200 router series features a modular chassis with slots that can be configured to meet customer requirements. First, choose the model.

Chassis Options

The AR2240 model has eight chassis options

- Main control board SRU 40 with AC power supply
- Main control board SRU 40 with DC power supply
- Main control board SRU 80 with AC power suppl
- Main control board SRU 80 with DC power supply
- Main control board SRU 200 with AC power supply
- Main control board SRU 200 with DC power supply
- Main control board SKU TOUE with AC power supply
- Main control board SRU 100E with DC power supply

See Table 6 for a description of the three main control board options.

NOTE: A separate fan module is required for all AR2240 chassis

Service cards

After selecting a chassis option, customers can provision the router chassis with one of the four available DSP cards and with interface cards that provide the required features.

The optional interface cards include SIC cards, WSIC cards, and XSIC cards. Two SIC slots can be used as one WSIC slot by removing the guide rail, and two WSIC slots can be used as one XSIC slot by removing the panel. The DSP card fits into the DSP slot and works with the EXO/EXS/ISDN/VE1 voice card.

Software

Basic software that supports routing, switching, voice service, and security is included with all models, along with product documentation. Licensed software is available to support optional features, such as AC

Ordering Information

Begin by ordering the chassis, control board (AR2240), power supply, and fan module (AR2240). Then select a DSP card (if required), interface modules, any special licenses, and any desired accessories (SD card or USB disk).



Table 5: Chassis Options and Fan Module

Chassis Configuration	Description
AR2204-27GE	AR2204-27GE,3GE WAN(1GE Combo),24 GE,1 USB,4 SIC,60W AC POWER
AR2204-27GE-P	AR2204-27GE-P,3GE WAN(1GE Combo),24 GE(8 POE),1 USB,4 SIC,60W AC POWER(1+1)
AR2204-51GE-P	AR2204-51GE-P,3GE WAN(1GE Combo),48 GE(8 POE),1 USB,4 SIC,60W AC POWER(1+1)
AR2204E	AR2204E,3GE WAN(1GE Combo),1 USB,4 SIC,60W AC POWER(1+1)
AR2204XE	AR2204XE, 2 x 10GE SFP+, 10 x GE SFP, 8 x GE WAN (8 POE), 1 USB,4 SIC,150W AC POWER (1+1)
AR2204E-D	AR2204E-D,3GE WAN(1GE Combo),1 USB,4 SIC,DOUBLE DC POWER(1+1)
AR2220E	AR2220E,3GE WAN(1GE Combo),2 USB,4 SIC,2 WSIC,1 DSP DIMM,150W AC Power
AROMNTEH10401	BT-NTE-H104 Bundle(Includes AR2220 Base Configuration,8-Port 10/100BASE(RJ45) and 1-Port 10/100/1000BASE(RJ45)-L2/L3 Ethernet Interface Card,3m Shielded Straight Through Ethernet Cable and Britain type Power Cable)
AR2240C	AR2240C,SRU40C,4 SIC,2 WSIC,2 XSIC,350W AC Power
AR2240-100E-AC	AR2240, Service and Router Unit 100E, 4 SIC, 2 WSIC, 2 XSIC, 350W AC Power
AR2240	AR2240 Integrated Chassis Components
AR2240-FAN	Fan Box For AR2240

Table 6: Main Control Board Options (AR2240 only)

Main Control Board	Description
AR01SRU2C	Service and Router Unit 40,3GE WAN(2GE Combo),2 USB,3 DSP Slots
AR01SRU3B	Service and Router Unit 80,3GE WAN(2GE Combo),2 USB,3 DSP Slots
AR-SRU200	Service and Router Unit 200
AR-SRU100EE	Service and Router unit 100EE

Table 7: Power Module Options

Power Module	Description
AROMPSAP1500	150W AC Power Module
AROMPSDP1500	150W DC Power Module
AROMPSAR15A	150W RPS Power Module
PAC-350WB-L	350W AC Power Module
AROMPSDP3500	350W DC Power Module
PAC-850WL- LE	850W AC power module

Table 8: Digital Signal Processor Module Options

DSP Module	Description
AROMDD016A00	16-channel voice DSP module
AROMDD032A00	32-channel voice DSP module
AROMDD064A00	64-channel voice DSP module
AROMDD128A00	128-channel voice DSP module

Table 9: SIC Interface Module Options

SIC Interface Module	Description
AR0MSDME1A00	1-Port Channelized E1/T1/PRI/VE1 Multiflex Trunk Interface Card
AROMSDE11A00	1-Port Fractional Channelized E1/T1 WAN Interface Card
AR0MSDME2A00	2-Port Channelized E1/T1/PRI/VE1 Multiflex Trunk Interface Card
AR0MSDE12A00	2-Port Fractional Channelized E1/T1 WAN Interface Card
AROMSDSA1A00	1-Port Sync/Async Serial Port Interface Card
AR0MSDSA2A00	2-Port Sync/Async Serial Port Interface Card
AR0MSEG1CA00	1-Port GE Combo WAN Interface Card
AR0MSEF2TA00	2-Port FE WAN Interface Card
AROMSVA4B1A0	4-Port FXS and 1-Port FXO Voice Interface Card
AR01SVB4XA	4-Port FXO Voice Interface Card
AROMSLA1XA00	1-port ADSL2+ ANNEX A/M WAN Interface Module, Support Wetting
ANOMSLATAAOO	Current,Only For Vodafone
AROMSLA1XA01	1-Port ADSL2+ ANNEX A/M WAN Interface Module
AROMSLB1XA01	1-Port ADSL2+ ANNEX B/J WAN Interface Module
AR01SLV1XA	1-Port VDSL2 over POTS WAN Interface Module
AR-2VDSL2-S	2-Port VDSL2 over POTS with bonding WAN Interface Card
AROMSLS1XA00	1-Port 4 Pair G.SHDSL WAN Interface Module
AROMSDS1XA00	1-Port ISDN S/T WAN Interface Card
AROMSVS2XA00	2-Port ISDN S/T Voice Interface Module
AR0MSOPP2A00	1-Port GPON/EPON Dual-mode Interface Card
AR-4ES2G-S	4-Port 1000BASE-RJ45 L2 Ethernet Interface Card(SIC)
AR-1VE1-S	1-Port VE1 Interface card
AR-1LTE-L-S	WCDMA LTE Interface Card
AR-1LTE-LV-S	LTE FDD/DC-HSPA+(NA) Data Card
AR-1LTE-Lo-S	FDD/HSPA+ (700M)Interface Card

Table 10: WSIC Interface Module Options

WSIC Interface Module	Description
AR01WAE14A	4-port E1 Inverse Multiplexing for ATM Interface Card
AR01WDFE4A	4-Port Fractional E1 WAN Interface Card
AR01WDFE8A	8-Port Fractional E1 WAN Interface Card
AR01WDCE8A	8-Port Channelized E1/PRI Multiflex Trunk Interface Card
AR-2X10GL-W	2-Port 10GE Optical Ports Interface Card
AR01WEG4SA	4-Port 1000BASE-SFP-L3 Ethernet WAN Interface Card
AR01WEG4SB	4-Port 1000BASE-SFP-L2 Ethernet Interface Card
AR01WEG4TA	4-Port 1000BASE-RJ45-L3 Ethernet WAN Interface Card
AROMWDAS8A01	8-Port Async Serial Port Interface Card
AR-1STM1-W	1-Port 155M Packet over SDH/Sonet Optical Interface Card
AR-4STM1-W	4-Port 155M Packet over SDH/Sonet Optical Interface Card
AROMWMF9TT00	8-Port 10/100BASE(RJ45) and 1-Port 10/100/1000BASE(RJ45)-L3 Ethernet Switch Interface Card
AR01WVADXA	16-Port FXS Voice Interface Card
AR01WVAHXA	32-Port FXS Voice Interface Card
AR-1STM4-W	1-Port 622M Packet over SDH/Sonet Optical Interface Card
AR-1CSTM1-W	1-Port 155M Channelized Packet over SDH/Sonet Interface Card(WSIC)
AR-1E3T3M-W	1-Port Channelized/Unchannelized E3/T3 WAN Interface Card
AR-9ES2-W	8 Port 100M-RJ45 and 1 Port 1000M- RJ45 L2 Ethernet Interface Card
AR-8SA-W	8-Port Sync/Async Serial WAN Interface Card
AR-4GECS-W	4-Port GE COMBO WAN Interface Card(support syncE)
AR-6EM-W	6-Port EM(RJ45) Interface Card
AR01WSX220B	Industrial Computer, Celeron 847E, DDR3 4G, 2.5 inch 1TB HDD, CFAST 4G, NULL

Table 11: XSIC Interface Module Options

XSIC Interface Module	Description
AR0MXEGFTA00	24-Port 10/100/1000 BASE (RJ45)-L2/L3 Ethernet Interface Card
AR01WSX165B	Industrial Computer, Ivy Bridge I5-3610, DDR3 16G, 2.5inch 1TB HDD, CFAST 4G, NULL
AR-24ES2GP-X	24-Port 1000/100/10BASE-L2 With POE Ethernet Interface Card(RJ45)*

^{*} Note: The 850W power module is required for the 24-Port 1000/100/10BASE-L2 with POE Ethernet Interface Card.

16 AR2200 AR2200 17 AR2200 17

Table 12: License Options

License	Description
LARODATAE03	AR2200 Value-Added Data Package
LAR0AC03	AR2200 AC Express License
LAROVOICEE03	AR2200 Value-Added Voice Package
LAROCMBEST01	AR CM&BEST License-5 telephones
LAROCMBEST02	AR CM&BEST License-25 telephones
LAROCMBEST03	AR CM&BEST License-100 telephones
LAROCT01	AR CT(Call Trunk) License-5 sessions
LAROCT02	AR CT(Call Trunk) License-25 sessions
LAROCT03	AR CT(Call Trunk) License-100 sessions
LAR0IVR01	AR IVR(Interactive Voice Response) License-1 session
LAR0IVR02	AR IVR(Interactive Voice Response) License-12 sessions
LAROSECE03	AR2200 Value-Added Security Package
LARODSVPN03	AR2200 DSVPN(Dynamic Smart VPN) Function
LAR0IPS03	AR2200 IPS Service Subscribe 1 Year

Table 13: SD Card and USB Disk Options

SD Cards & USB Disks	Description
N0MSD2G00	Storage Medium, Micro SD Card, 2GB, 2.7~3.6V, English SPEC, Support the Interface of the SD 1.1 Standard, 11mm*15mm*1mm (L*W*T), No Adapter and Bar Code, Independence Box, for Datacom Enterprise Network AR production only
N0MSD4G01	Micro SD card,4GB, CLASS6,2.7~3.6V,English SPEC, Compatible with SD Specification Ver.2.0,11mm*15mm*1mm (L*W*T),No Adapter and Bar Code, Independence Box, Datacom Enterprise Network AR production only
NUSBDSK16	USB Flash Disk,72mmX21.9mmX13mm,16GB,USB2.0,Alcor Micro MCU

For more information, visit http://enterprise.huawei.com/en/ or contact the Huawei local sales office.

Professional Service and Support

Huawei Professional Services provides expert network design and service optimization tasks, helping customers design and deploy a high-performance network that is reliable and secure, maximizing return on investment as well as reducing operational expenses.

Company Addendum

For more information, please visit http://enterprise.huawei.com/en/ or contact your local Huawei office.





Copyright © Huawei Technologies Co., Ltd. 2017. All rights reserved.

No part of this document may be reproduced or transmitted in any form or by any means without prior written consent of Huawei Technologies Co., Ltd.

Trademark Notice

HUAWEI, and was are trademarks or registered trademarks of Huawei Technologies Co., Ltd.

Other trademarks, product, service and company names mentioned are the property of their respective owners.

General Disclaimer

The information in this document may contain predictive statements including, without limitation, statements regarding the future financial and operating results, future product portfolio, new technology, etc. There are a number of factors that could cause actual results and developments to differ materially from those expressed or implied in the predictive statements. Therefore, such information is provided for reference purpose only and constitutes neither an offer nor an acceptance. Huawei may change the information at any time without notice.

HUAWEI TECHNOLOGIES CO.,LTD. Huawei Industrial Base Bantian Longgang Shenzhen 518129,P.R.China Tel: +86 755 28780808

www.huawei.com